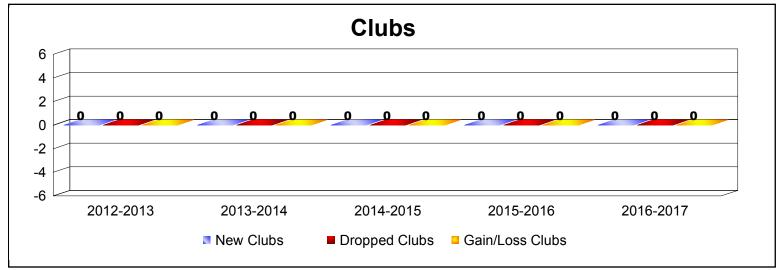
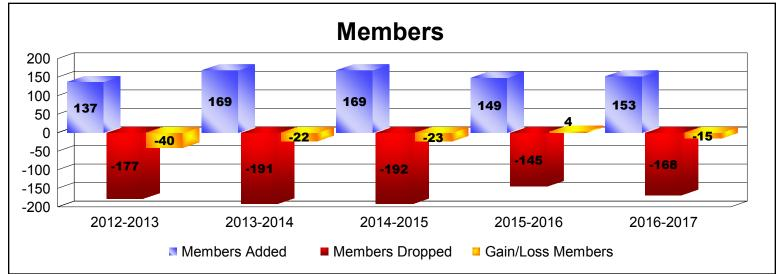
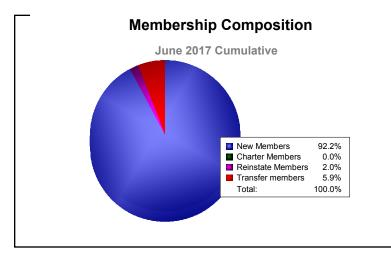
District 3 E

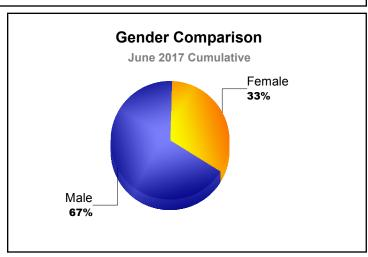
As of June 2017 Cumulative

| Year | New Clubs | Dropped Clubs | Gain/ Loss Clubs | New Members | Charter Members | Reinstate Members | Transfer Members | Total Member Added | Total Members Dropped | Gain/ Loss Members |
|-----------|--------------|------------------|------------------------|----------------|--------------------|----------------------|---------------------|--------------------------|-----------------------------|--------------------------|
| 2012-2013 | 0 | 0 | 0 | 121 | 1 | 6 | 9 | 137 | -177 | -40 |
| 2013-2014 | 0 | 0 | 0 | 150 | 0 | 10 | 9 | 169 | -191 | -22 |
| 2014-2015 | 0 | 0 | 0 | 149 | 1 | 10 | 9 | 169 | -192 | -23 |
| 2015-2016 | 0 | 0 | 0 | 138 | 1 | 4 | 6 | 149 | -145 | 4 |
| 2016-2017 | 0 | 0 | 0 | 141 | 0 | 3 | 9 | 153 | -168 | -15 |
| Average | 0 | 0 | 0 | 140 | 1 | 7 | 8 | 155 | -175 | -19 |









MBR0065 Page 1 of 1 7/21/2017 12:52:03PM